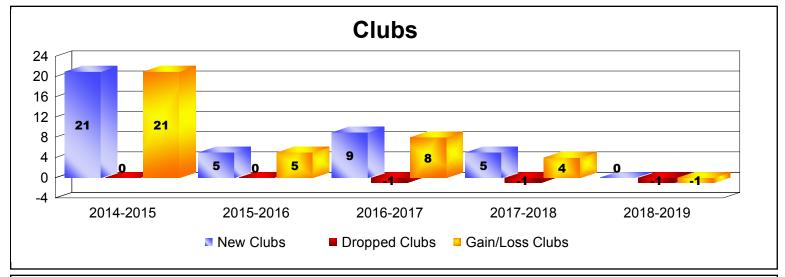
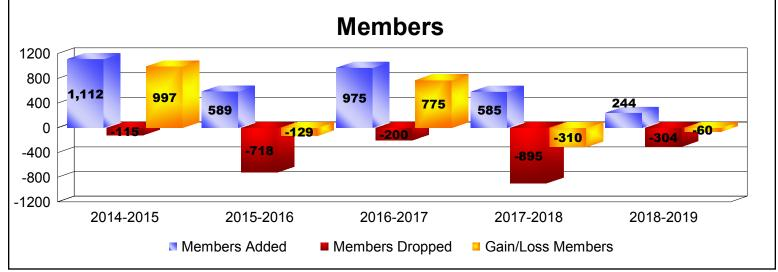
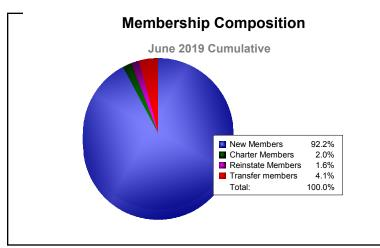
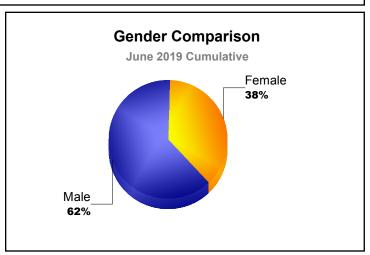
District 388 As of June 2019 Cumulative

Year	New Clubs	Dropped Clubs	Gain/ Loss Clubs	New Members	Charter Members	Reinstate Members	Transfer Members	Total Member Added	Total Members Dropped	Gain/ Loss Members
2014-2015	21	0	21	399	705	5	3	1112	-115	997
2015-2016	5	0	5	400	163	11	15	589	-718	-129
2016-2017	9	-1	8	593	373	5	4	975	-200	775
2017-2018	5	-1	4	395	168	8	14	585	-895	-310
2018-2019	0	-1	-1	225	5	4	10	244	-304	-60
Average	8	-1	7	402	283	7	9	701	-446	255









MBR0065 Page 1 of 2 10/3/2019 3:09:50PM

District 388 As of June 2019 Cumulative

Year	New Clubs	Dropped Clubs	Gain/ Loss Clubs	New Members	Charter Members	Reinstate Members	Transfer Members	Total Member Added	Total Members Dropped	Gain/ Loss Members
2014-2015	2	-1	1	19	50	0	0	69	-38	31
2015-2016	0	-3	-3	0	0	0	0	0	-76	-76
Average	1	-2	-1	10	25	0	0	35	-57	-23

